

Be careful not to hit your head at the entrance of the stacks.



The person using an IC chip card, please put your card on the left card reader. The person using a bar code card, use the right side.



Put your baggage into the locker. Please bring your valuables with you. Anyone can use the clear bag freely.


# Let's Confirm the Place of the Document

	-21	A	В	C	U
	1	〈資料	和架場所早見表	List of location	▶ 2018.7.6現在
	3	和書(Japanes	se books)	86:1~215	BF(030号室)
	4	請求記号 (Call No.)	配架場所(Location)	86:216~	2 F
	5	1	1 F	86A~86D	BF(Cブロック)
	6	1-A	BF(Aブロック)	87	BF(Aブロック)
	7	2	BF(Fブロック)	88~89	2F 一部BF(030号室)
	8	2-A	BF(Aフロック)	89A	BF(Cフロック)
	9	3	BF(Dブロック)	89C	7 F
1	10	4~5	1 F	90	BF(Bブロック)
1	11	5-A~B	BF(Aブロック)	90:1~:A~Z	7 F
1	12	5-C	1 F	(新求記号の3段目がアルファペットの資料 ex.90:9:	
1	13	5-D	BF(Aブロック)	大型本	BF(Aブロック)
1	14	5-E~G、6	1 F	洋書(Foreig	n books)
1	15	7	BF(Aブロック)	請求記号 (Call No.)	配架場所(Location)
1	16	8~11	1 F	1	15
1	17	11-A, 12:1~1530	BF(Aブロック)	<b>←</b> A	BF(Block C)
$\triangleleft$	18	12:1531~.13	1 F	2~3	1 F
1	19	13-A	BF(Aフロック)	3-A	BF(Block F)

After checking a call number in OPAC, find the location of the material from the list.

Japanese books are colored **YELLOW**, foreign books are colored **BLUE**.

**13** of Japanese book  $\rightarrow$  **1F**  $\rightarrow$  **1**<sup>st</sup> floor **1-A** of foreign book  $\rightarrow$  BF <sup>"</sup>Block C "  $\rightarrow$  Basement block C



The entrance of the stacks is located on the 4<sup>th</sup> layer of the stacks. When you return to the entrance, push the "4" button on the elevator.

DO NOT use the elevator in an emergency! If you use an elevator in an emergency, you may be shut in.

This map shows the location of the book you are looking for on each layer.

**3rd STEP** 

There is **a direct intercom** to the circulation desk.

Check emergency exit and evacuation route.

# 4<sup>th</sup> STEP

## How to Use the Stack!

## 1st~7th Floor

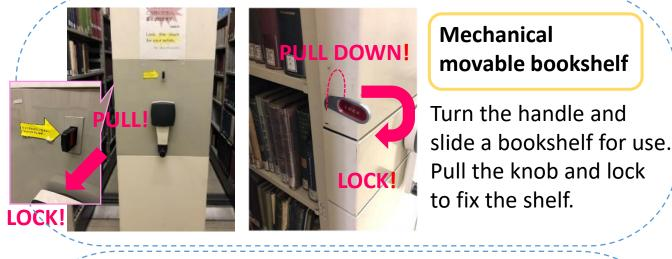


**Basement Floor** 

When you take books in the high place of the bookshelf, you can use a step.

When the earthquake happens, please go out of the aisle between the bookshelf immediately.

The basement is divided into several blocks. (A,B,C,D,E,F block) When you open a movable bookshelf, please make sure no one is between bookshelves.



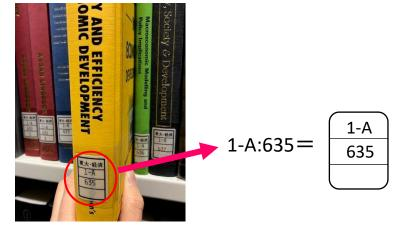


### **Electric bookshelf**

Push a green button . If the orange safety bar hits something, the shelf will stop immediately.

# 5<sup>th</sup> STEP

## Borrowing and Copying Materials



After picking out the book you are looking for, check out at the circulation desk. To make a copy, use the copy machine on the 4th floor.

#### **For COPY**

### BACK TO 4<sup>TH</sup> FLOOR!

Materials Not Suitable for Photocopying



Before copying, please bring materials to us to be checked for their conditions. Then fill out and submit an application form for photocopying.

Xou may copy library materials within the limits of the Copyright Law.

After copying, please return the materials to their original location. If you forget where to return the book, give it to us.

## For BORROW / USE in library



When you leave the stacks, please don't forget to **put your ID card on a card reader again.** When you bring out materials from the stacks for borrowing / using in library, please present them with your ID.